

1.6X0.8mm SMD CHIP LED LAMP

Part Number: KPTD-1608SURCK Hyper Red

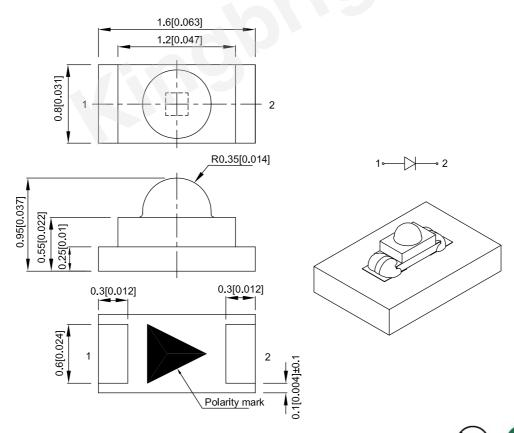
Features

- 1.6mmX0.8mm SMD LED, 0.95mm thickness.
- Low power consumption.
- Wide viewing angle.
- Ideal for backlight and indicator.
- Package: 2000pcs / reel .
- Moisture sensitivity level : level 3.
- RoHS compliant.

Description

The Hyper Red source color devices are made with Al-GaInP on GaAs substrate Light Emitting Diode.

Package Dimensions



- 1. All dimensions are in millimeters (inches).
- 2. Tolerance is ±0.15(0.006") unless otherwise noted.
- The specifications, characteristics and technical data described in the datasheet are subject to change without prior notice.
 The device has a single mounting surface. The device must be mounted according to the specifications.

SPEC NO: DSAJ7489 **REV NO: V.10A** DATE: MAR/05/2016 PAGE: 1 OF 5 **APPROVED: Wynec CHECKED: Allen Liu** DRAWN: M.Liu ERP: 1203009943

Selection Guide

Part No.	Emitting Color (Material)	Lens Type	lv (mcd) [2] @ 20mA		Viewing Angle [1]
		2.	Min.	Тур.	201/2
KPTD-1608SURCK	Hyper Red (AlGaInP)	Water Clear	400	800	- 60°
			*80	*250	

Notes:

- 1. θ1/2 is the angle from optical centerline where the luminous intensity is 1/2 of the optical peak value. 2. Luminous intensity / luminous Flux: +/-15%.
- * Luminous intensity value is traceable to CIE127-2007 standards.

Electrical / Optical Characteristics at TA=25°C

Electrical 7 Optical Characteristics at 1A 20 C									
Symbol	Parameter	Emitting Color	Тур.	Max.	Units	Test Conditions			
λpeak	Peak Wavelength	Hyper Red	645		nm	IF=20mA			
λD [1]	Dominant Wavelength	Hyper Red	630		nm	IF=20mA			
Δλ1/2	Spectral Line Half-width	Hyper Red	28		nm	IF=20mA			
С	Capacitance	Hyper Red	35		pF	VF=0V;f=1MHz			
VF [2]	Forward Voltage	Hyper Red	1.95	2.5	V	IF=20mA			
lr	Reverse Current	Hyper Red		10	uA	V _R =5V			

Notes:

- 1. Wavelength: +/-1nm.
 2. Forward Voltage: +/-0.1V.
 3. Wavelength value is traceable to CIE127-2007 standards.
- 4. Excess driving current and / or operating temperature higher than recommended conditions may result in severe light degradation or premature failure.

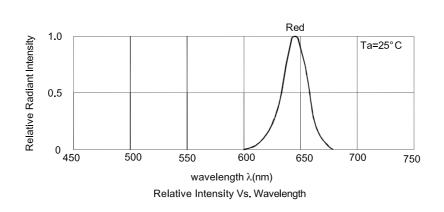
Absolute Maximum Ratings at TA=25°C

Parameter	Values	Units		
Power dissipation	75	mW		
DC Forward Current	30	mA		
Peak Forward Current [1]	185	mA		
Reverse Voltage	5	V		
Operating Temperature	-40°C To +85°C	-40°C To +85°C		
Storage Temperature	-40°C To +85°C	-40°C To +85°C		

Notes:

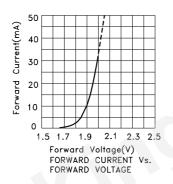
- 1. 1/10 Duty Cycle, 0.1ms Pulse Width.
 2. Relative humidity levels maintained between 40% and 60% in production area are recommended to avoid the build-up of static electricity - Ref JEDEC/JESD625-A and JEDEC/J-STD-033.

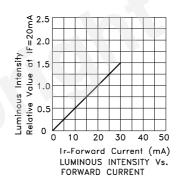
SPEC NO: DSAJ7489 **REV NO: V.10A** DATE: MAR/05/2016 PAGE: 2 OF 5 **APPROVED: Wynec CHECKED: Allen Liu** DRAWN: M.Liu ERP: 1203009943

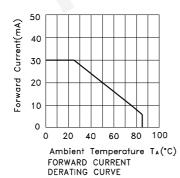


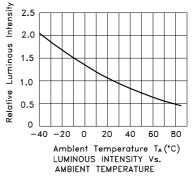
Hyper Red

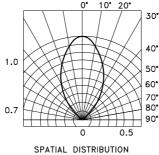
KPTD-1608SURCK











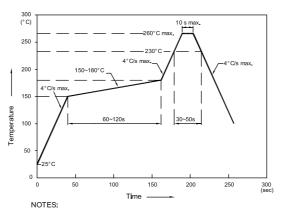
 SPEC NO: DSAJ7489
 REV NO: V.10A
 DATE: MAR/05/2016
 PAGE: 3 OF 5

 APPROVED: Wynec
 CHECKED: Allen Liu
 DRAWN: M.Liu
 ERP: 1203009943

KPTD-1608SURCK

Reflow soldering is recommended and the soldering profile is shown below. Other soldering methods are not recommended as they might cause damage to the product.

Reflow Soldering Profile For Lead-free SMT Process.

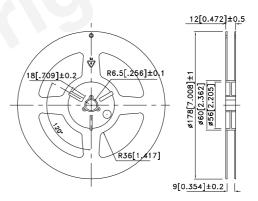


- 1.We recommend the reflow temperature 245°C(+/-5°C).The maximum soldering temperature should be limited to 260°C.
- 2. Don't cause stress to the epoxy resin while it is exposed
- to high temperature.
 3.Number of reflow process shall be 2 times or less.

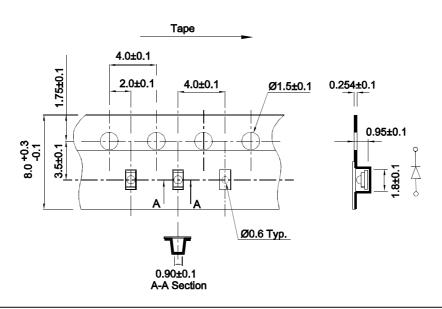
Recommended Soldering Pattern (Units: mm; Tolerance: ± 0.1)

0.8 0.85 0.8

Reel Dimension



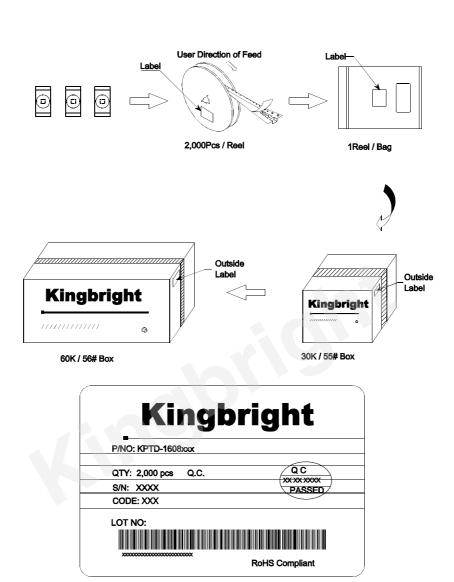
Tape Dimensions (Units: mm)



SPEC NO: DSAJ7489 APPROVED: Wynec REV NO: V.10A CHECKED: Allen Liu DATE: MAR/05/2016 DRAWN: M.Liu PAGE: 4 OF 5 ERP: 1203009943

PACKING & LABEL SPECIFICATIONS

KPTD-1608SURCK



Terms and conditions for the usage of this document

- 1. The information included in this document reflects representative usage scenarios and is intended for technical reference only.
- 2. The part number, type, and specifications mentioned in this document are subject to future change and improvement without notice. Before production usage customer should refer to the latest datasheet for the updated specifications.
- 3. When using the products referenced in this document, please make sure the product is being operated within the environmental and electrical limits specified in the datasheet. If customer usage exceeds the specified limits, Kingbright will not be responsible for any subsequent issues.
- 4. The information in this document applies to typical usage in consumer electronics applications. If customer's application has special reliability requirements or have life-threatening liabilities, such as automotive or medical usage, please consult with Kingbright representative for further assistance.
- 5. The contents and information of this document may not be reproduced or re-transmitted without permission by Kingbright.
- 6. All design applications should refer to Kingbright application notes available at http://www.kingbright.com/application_notes

 SPEC NO: DSAJ7489
 REV NO: V.10A
 DATE: MAR/05/2016
 PAGE: 5 OF 5

 APPROVED: Wynec
 CHECKED: Allen Liu
 DRAWN: M.Liu
 ERP: 1203009943