5 68 68

EN60079-0 IEC60079-0 UL61010-1

EN60079-15 IEC60079-15

EN60079-7 IEC60079-7 UL61010-2-201

CE Report

EN62368-1

RoHS



FEATURES

- Universal 85 264VAC or 120 370 VDC Input voltage
- Accepts AC or DC input (dual-use of same terminal)
- Operating ambient temperature range: -40°C to +85°C
- High efficiency, high reliability
- DC OK function
- DC ON output status indicator LED
- Active PFC
- Output short circuit, over-current, over-voltage,
- over-temperature protection
- ATEX, IECEx increased safety type explosion-proof certification approved
- Operating altitude up to 5000m
- OVC II
- Indoor use

LIF120-10BxxR2S-EX is Mornsun AC-DC converter series featuring a cost-effective, energy efficient explosion-proof solution for standard DIN-rail mounting. The products offer a high level of stability and immunity to noise, compliant with international IEC62368 standards for EMC and safety specifications meet IEC/EN/UL62368, IEC/EN60079, UL61010. These light weight AC-DC converters also have an extremely compact design for space saving and are ideal for applications such as industrial control equipment, machinery, and all kinds of applications in a harsh environments. The power supply meets the 'ec' increased safety and 'nC' enclosed-break type n explosion-proof certification, and is suitable for explosive environments where the equipment protection level is Gc in zone 2.

Selection Guide							
Certification	Part No.	Output Power (W)	Nominal Output Voltage and Current (Vo/Io)	Output Voltage Adjustable Range (V)	Efficiency at 230VAC (%) Typ.	Max. Capacitive Load (µF)	
ATEX/IECEx/ UL/EN	LIF120-10B12R2S-EX		12V/10A	11.8-14.0	92	80,000	
	LIF120-10B24R2S-EX	120	24V/5A	23.5-28.0	93	50,000	
01,111	LIF120-10B48R2S-EX		48V/2.5A	47.0-53.0	93.5	30,000	

Input Specification	าร					
Item	Operating Conditions	Operating Conditions			Max.	Unit
	Rated input (Certified volta	ge)	100		240	
Input Voltage Range	AC input		85		264	VAC
	DC input		120		370	VDC
	Rated AC input		50		60	11-
Input Frequency	AC input	47		63	Hz	
	Rated Input				1.5	A
Input Current	115VAC			1.5		
	230VAC				0.75	
	115VAC	Cold start		10	15	_
Inrush Current	230VAC			20	30	
Leakage Current	240VAC	1		<1	mA	1
N F 1	115VAC	115VAC				
Power Factor	230VAC			0.94		
Start-up Delay Time	230VAC	230VAC		300	1000	ms
Hot Plug				Unavo	ailable	

Output Specifications						
Item	Operating Conditions	Min.	Тур.	Max.	Unit	
Output Voltage Accuracy	Full load range		±l		%	
Line Regulation	Rated load		±0.5		70	

MORNSUN®

MORNSUN Guangzhou Science & Technology Co., Ltd.



Load Regulation	0% - 100% load				±l		
Ripple & Noise*	20MHz bandwi	dth (peak	peak value)		50	100	mV
Minimum Load				0			%
Stand-by Power Consumption					1.2	2	W
Hold-up Time				15			ms
DC OK Signal	Resistive load	Resistive load			30VDC/	1A Max.	1
Short Circuit Protection	Recovery time < 10s after the short circuit disappear			Constant current hiccup mode (constant current mode works 1s and stop 10s) continuous, self-recovery			
Over-current Protection	230VAC, rated load		Normal temperature, high temperature	105% - 200% lo, self-recovery		ry	
			Low temperature	\geq 105% full load after derating, self-recover			
	12V	12V		18V (Hiccup, self-recovery after abnormality is removed)			
Over-voltage Protection	24V <a>Solution <a< td=""><td>•</td><td></td></a<>				•		
48V				≪60V		f-recovery af (is removed)	
	230VAC,	Over-te	mperature protection start			105	°0
Over-temperature Protection			mperature protection release	60			Ĉ

Note: *The "Tip and barrel method" is used for ripple and noise test, output parallel 47uF electrolytic capacitor and 0.1uF ceramic capacitor, please refer to Enclosed Switching Power Supply Application Notes for specific information.

General S	Specificatior	ns						
ltem		Operating Conditions		Min.	Typ.	Max.	Unit	
	Input - 🕀				1500			VAC
Isolation Test	Input - output	Electric strengt	Electric strength test for 1min., leakage current <15mA					
	Output - 🕀				500			
	Input - 🕀				100			
Insulation Resistance	Input - output	At 500VDC	At 500VDC					MΩ
Resistance	Output - 🕀							
Operating Ten	nperature							
Storage Temp	erature			-40		+85	°C	
Operating Humidity							90	~~~~
Storage Humic	dity	Non-condensing		20		95	%RH	
Switching Free	luency					100		KHz
		Operating -40°C to -30°C			5			
		temperature	+50 ℃ to +85 ℃	85VAC-164VAC	2			%/ ℃
Power Deratin	g	derating	+60 ℃ to +85℃	165VAC-264VAC	2.8			-
		Input voltage derating 85VAC-100VAC		1.67			%/VAC	
Safety Standa	rds				UL61010-1, EN62368-1, (Report) Design refe	, IEC60079-7, UL61010-2-2(EN60079-0, E er to IEC/EN/I 201, IEC/EN6 79-15	01 safety app EN60079-7, El JL62368-1, Ul	oroved & N60079-15 _61010-1,
Safety Class					CLASS I			
MTBF		MIL-HDBK-217F	@25 ℃		> 300,000	h		

MORNSUN®

MORNSUN Guangzhou Science & Technology Co., Ltd.

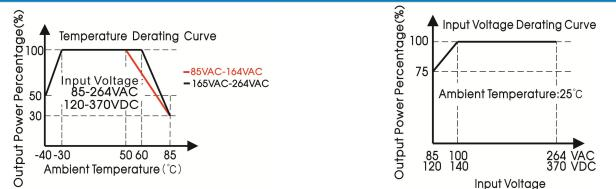
MORNSUN[®]

General Specifications				
Case Material	Metal (AL5052, SPCC, SGCC)			
Dimensions	110.00 x 32.00 x 124.00 mm			
Weight	500g (Typ.)			
Cooling Method	Free air convection			

-	-						
	CS	no	oif	$\sim \alpha$	itio	ne	

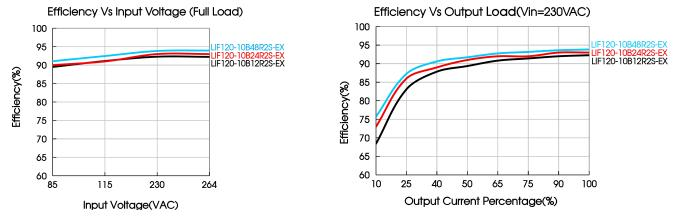
EIVIC Specification	าร			
	CE	CISPR32/EN55032	CLASS B	
EMI	RE	CISPR32/EN55032	CLASS B	
	Harmonic current	IEC/EN61000-3-2	CLASS A and CLASS D	
	ESD	IEC/EN 61000-4-2	Contact ±6KV/Air ±8KV	perf. Criteria A
	RS	IEC/EN 61000-4-3	10V/m	perf. Criteria A
	EFT	IEC/EN 61000-4-4	±4KV	perf. Criteria A
EMS	Surge	IEC/EN 61000-4-5	line to line ± 2 KV/line to ground ± 4 KV	perf. Criteria A
	CS	IEC/EN61000-4-6	10 Vr.m.s	perf. Criteria A
	Voltage dips, short interruptions and voltage variations immunity	IEC/EN61000-4-11	0%, 70%	perf. Criteria B

Product Characteristic Curve



Note: 1. With an AC input voltage between 85 -100VAC and a DC input between 120-140VDC the output power must be derated as per the temperature derating curves;

2. This product is suitable for applications using natural air cooling; for applications in closed environment please consult Mornsun FAE.

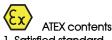


Explosion Proof Information

The power supply is equipment intended for use in explosive atmospheres classified as Zone 2, EPL Gc. The equipment is protected by type of protection Ex 'nC' sealed device. It's a well performance AC-DC module with one-phase input and single output. It has functions such as output over-current protection, output over-voltage protection, output short circuit protection, over-temperature protection and so on, with well combined regulation and high efficiency. When input voltage is between 85VAC - 164VAC, and ambient temperature is between +50°C to +85°C, power derating off 2.0%/K is required; when input voltage is between 165VAC - 264VAC, and ambient temperature is between +60°C to +85°C, power derating off 2.8%/K is required.



MORNSUN Guangzhou Science & Technology Co., Ltd.



1. Satisfied standard

This product complies with the EU Explosion proof certification ATEX directive 2014/34/EU.

EN IEC 60079-0:2018	Equipment - General requirements
EN IEC 60079-7:2015+A1:2018	Equipment protection by increased safety "e"
EN 60079-15:2010	Equipment protection by type of protection "n"

- 2. Specific conditions for safe use while the equipment services in explosive gas atmosphere:
 - \odot The equipment shall only be used in an area of pollution degree 2 or lower, as defined in EN60664-1;
 - ② The equipment shall be installed in an enclosure that provides a minimum ingress protection of IP 54 in accordance with EN60079-0;
 - ③ Transient protection shall be provided that is set at a level not exceeding 140% of the peak rated voltage value at the supply terminals to the equipment;
 - The equipment shall be installed according to EN60079-14;
 - The ambient temperature (Tamb), as specified above, has to be seen as the temperature of the surrounding atmosphere where
 - the equipment is installed at (Operating temperature);



```
IECEx contents
```

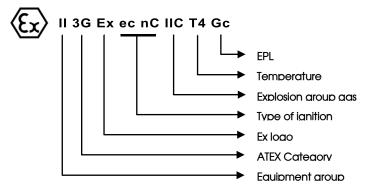
1. Satisfied standard

IEC 60079-0:2017	Equipment - General requirements
IEC 60079-7:2017	Equipment protection by increased safety "e"
IEC 60079-15:2017	Equipment protection by type of protection "n"

2. Specific conditions of use while the equipment services in explosive gas atmosphere:

- ① The equipment shall only be used in an area of pollution degree 2 or lower, as defined in IEC60664-1;
- (2) The equipment shall be installed in an enclosure that provides a minimum ingress protection of IP 54 in accordance with IEC60079-0;
- ③ Transient protection shall be provided that is set at a level not exceeding 140% of the peak rated voltage value at the supply
- terminals to the equipment; ④ The equipment shall be installed according to IEC60079-14;
- (5) The ambient temperature (Tamb), as specified above, has to be seen as the temperature of the surrounding atmosphere where the equipment is installed at (Operating temperature);

Ex marking description:



Note:

1. This device is designed for convection cooling and does not require an external fan. Do not obstruct airflow and do not cover ventilation grid (e.g. cable conduits) by more than 30%;

2. Prior to starting installation, ensure that no explosive gas mixtures are present; no live lines, connectors or plugs may be connected or disconnected if an ex-plosive gas mixture is present;

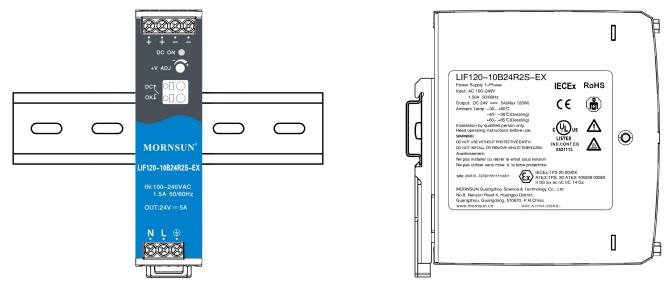
3. A visual inspection of the power supply device is to be performed once per year.



MORNSUN Guangzhou Science & Technology Co., Ltd.

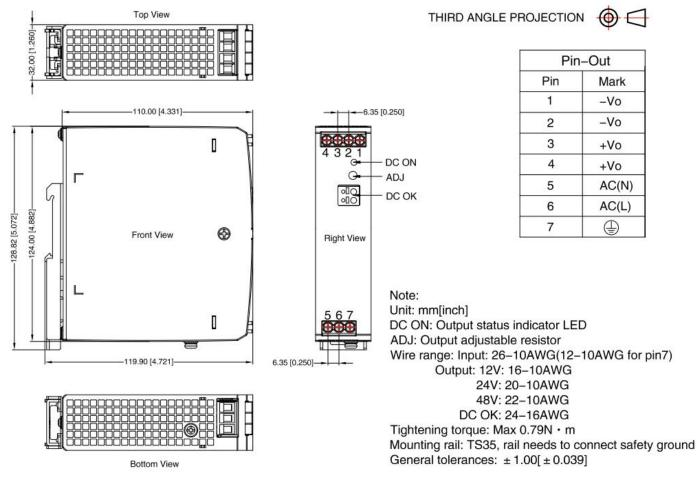
MORNSUN®

Installation Diagram



Note: Keep the following installation clearances: 20mm on top, 20mm on the bottom, 5mm on the left and right sides are recommended when the device is loaded permanently with more than 50% of the rated power. Increase this clearance to 15mm in case the adjacent device is a heat source (e.g. another power supply).

Dimensions and Recommended Layout





MORNSUN Guangzhou Science & Technology Co., Ltd.

2022.08.18-A/4 Page 5 of 6

MORNSUN[®]



WARNING Risk of electrical shock, fire, personal injury or death:

AVERTISSEMENT AVERTISSEMENT Risque de choc électrique, d'incendie, de blessures corporelles ou de décès :

- 1. Do not use the power supply without proper grounding (Protective Earth). Use the terminal on the input block for earth connection and not one of the screws on the housing;
 - N'utilisez pas l'alimentation électrique sans mise à la terre appropriée (Terre protectrice). Utilisez le terminal sur le bloc d'entrée pour la connexion terrestre et non pas une des vis sur le boîtier;
- 2. Turn power off before working on the device, protect against inadvertent re-powering; Éteignez l'alimentation avant de travailler sur l'appareil, protégez-vous contre la réénergisation accidentelle;
- 3. Make sure that the wiring is correct by following all local and national codes; Assurez-vous que le câblage est correct en suivant tous les codes locaux et nationaux;
- 4. Do not modify or repair the unit; Ne modifiez pas ou ne réparez pas l'appareil;
- 5. Do not open the unit as high voltages are present inside; Ne modifiez pas ou ne réparez pas l'appareil;
- 6. Use caution to prevent any foreign objects from entering the housing; Faire preuve de prudence pour empêcher les objets étrangers d'entrer dans le logement;
- 7. Do not use in wet locations or in areas where moisture or condensation can be expected; Faire preuve de prudence pour empêcher les objets étrangers d'entrer dans le logement;
- 8. Do not touch during power-on, and immediately after power-off, hot surfaces may cause burns; Ne touchez pas pendant l'alimentation et, immédiatement après l'alimentation, les surfaces chaudes peuvent causer des brûlures.
- 9. For ambient temperature $\leq 60^{\circ}$ C, use $\geq 90^{\circ}$ C copper wire only; for ambient temperature $> 60^{\circ}$ C to 85° C, use $\geq 105^{\circ}$ C copper wire only; use only wires with a minimum dielectric strength of 300V (input) and 60V (output); Température ambiante \leq 60°C, utiliser \geq 90°C - seulement fils de cuivre; Température ambiante >60°C et 85°C, utiliser \geq 105°C - seulement fils de cuivre; Uniquement pour l'ulilisation de fils de cuivre d'une résisitance d'isolation minimale de 300V (d'entrée) et 60V (de sortie).

Note:

- 1. For additional information on Product Packaging please refer to www.mornsun-power.com.Packaging bag number: 58220189;
- 2. Unless otherwise specified, parameters in this datasheet were measured under the conditions of Ta=25°C, humidity<90% RH with nominal input voltage and rated output load;
- 3. The room temperature derating of 5° /1000m is needed for operating altitude greater than 2000m;
- All index testing methods in this datasheet are based on our company corporate standards; 4.
- In order to improve the efficiency at high input voltage, there will be audible noise generated, but it does not affect product 5. performance and reliability;
- 6. We can provide product customization service, please contact our technicians directly for specific information;
- 7. Products are related to laws and regulations: see "Features" and "EMC";
- 8. The out case needs to be connected to the earth () of system when the terminal equipment in operating, see "Dimensions and Recommended Layout";
- 9. Our products shall be classified according to ISO14001 and related environmental laws and regulations, and shall be handled by qualified units;
- 10. The output voltage can be adjusted by the output adjustable resistance ADJ, turn it up clockwise;
- 11. The units are Open Type Power Supplies, which need to be mounted in a fire, mechanically and electrically safe enclosure;
- 12. If the equipment is used in a manner not specified by manufacture, the protection provided by the equipment may be impaired.

Mornsun Guangzhou Science & Technology Co., Ltd.

Address: No. 5, Kehui St. 1, Kehui Development Center, Science Ave., Guangzhou Science City, Huangpu District, Guangzhou, P. R. China Tel: 86-20-38601850 Fax: 86-20-38601272 E-mail: info@mornsun.cn www.mornsun-power.com

MORNSUN®

MORNSUN Guangzhou Science & Technology Co., Ltd.

2022.08.18-A/4 Page 6 of 6

