MORNSUN®

Wide input voltage Non-Isolated and regulated single output









Patent Protection RoHS

FEATURES

- High efficiency up to 96%
- No-load input current as low as 0.1mA
- Operating ambient temperature range -40°C to +85°C
- Support the negative output
- Output short-circuit protection
- Pin compatible with LM78xx series

K78xx-1000R3(L) series are high efficiency switching regulators and ideal substitutes for LM78xx series three-terminal linear regulators. The converters feature high efficiency, low loss, short circuit protection, positive or negative output voltage, and there is no need for a heat sink. These product are widely used in applications such as industrial control, instrumentation and electric power.

Selection	Guide					
	Part No.	Input Voltage (VDC)*	O	utput	Full Load	Max. Capacitive Load (µF)
Certification		Nominal (Range)	Voltage (VDC)	Current (mA) Max.	Efficiency (%) Vin Min. / Vin Max.	
	K7803-1000R3(L)	24 (6-36)	3.3	1000	90/81	680
UL/EN/IEN	K7805-1000R3(L)	24 (8-36)	5	1000	93/86	680
		12 (8-27)	-5	-500	86/82	330
	K78X6-1000R3(L)	24 (10-36)	6.5	1000	93/87	680
	K7809-1000R3(L)	24 (13-36)	9	1000	95/90	680
	K7812-1000R3(L)	24 (16-36)	12	1000	96/93	680
UL/EN/IEN	K/612-1000R3(L)	12 (8-20)	-12	-300	89/88	330
	K7815-1000R3(L)	24 (20-36)	15	1000	96/94	680
		12 (8-18)	-15	-300	89/89	330

Note:

② L-suffix: Add L-suffix for horizontal mount with 90 degree angled pins (K78xx-1000R3L).

Input Specifications								
Item	Operating Conditions	Min.	Тур.	Max.	Unit			
No-load Input Current	Positive output		0.1	1	mA			
Reverse Polarity Input		Forbidden						
Input Filter		Capacitance filter						

Output Specifications								
Item	Operating Conditions	Operating Conditions Min. Typ. Max.						
Voltage Accuracy	F. II I I ! A H	K7803-1000R3(L)		±2	±4			
	Full load, input voltage range Other output			±2	±3			
Linear Regulation	Full load, input voltage range		±0.2	±0.4	%			
Load Regulation	Nominal input, 10% - 100% load		±0.4	±0.6	-			
Ripple & Noise*	20MHz bandwidth, nominal inpu	20MHz bandwidth, nominal input, 20% -100% load			75	mVp-p		

MORNSUN®

MORNSUN Guangzhou Science & Technology Co., Ltd.

①For input voltage exceeding 30 VDC, an input capacitor of 22uF/50V is required;

DC/DC Converter K78xx-1000R3(L) Series



Temperature Coefficient	Operating ambient temperature -40 $^\circ\!\mathrm{C}$ to +85 $^\circ\!\mathrm{C}$			±0.03	%/℃
Transient Response Deviation			50	300	mV
Transient Recovery Time	Nominal input voltage, 25% load step change		0.1	1	ms
Short-circuit Protection	Nominal input Continuous, self-r		self-recover	у	

*Note: 1. The "parallel cable" method is used for Ripple and noise test, please refer to *DC-DC Converter Application Notes* for specific information;
2. With light loads at or below 20%, Ripple & Noise for 3.3/5V output parts increases to 100mVp-p max, and for 9V/12V/15V output parts to 2%Vo max.

General Specifications								
Item	Operating Condition	Min.	Тур.	Max.	Unit			
Operating Temperature	Derating if the temper	-40		85				
Storage Temperature		-55		125	$^{\circ}\!\mathbb{C}$			
Pin Soldering Resistance Temperature	Soldering time: 10 sec			260				
Storage Humidity	Non-condensing	5		95	%RH			
Switching Frequency 100% load, input voltage range		K7803-1000R3(L)/K7805-10 00R3(L)/K78X6-1000R3(L)	420	520	620	kHz		
		Other output	580	680	780			
MTBF	MIL-HDBK-217F@25℃	2000		-	k hours			

Mechanical Specifications							
Case Material		Black plastic; flame-retardant and heat-resistant (UL94V-0)					
Dimondono	K78xx-1000R3	11.50 x 9.00 x 17.50 mm					
Dimensions	K78xx-1000R3L	19.00 x 11.50 x 9.00 mm					
Weight		3.8g (Typ.)					
Cooling Method		Free air convection					

Electron	Electromagnetic Compatibility (EMC)								
Emissions	CE	CISPR32/EN55032	CLASS B (see Fig. 4-2) for recommended circuit)						
ETTISSIOTIS	RE	CISPR32/EN55032	CLASS B (see Fig. 4-2) for recommended circuit)						
	ESD	IEC/EN 61000-4-2	Contact ±4kV	perf. Criteria B					
	RS	IEC/EN 61000-4-3	10V/m	perf. Criteria A					
Immunity	EFT	IEC/EN 61000-4-4	±1kV (see Fig. 4-1) for recommended circuit)	perf. Criteria B					
	Surge	IEC/EN 61000-4-5	line to line ± 1 kV(see Fig. 4-1) for recommended circuit)	perf. Criteria B					
	CS	IEC/EN 61000-4-6	3Vr.m.s	perf. Criteria A					

Typical Characteristic Curves

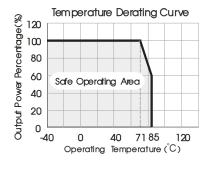
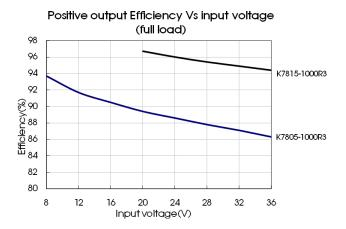
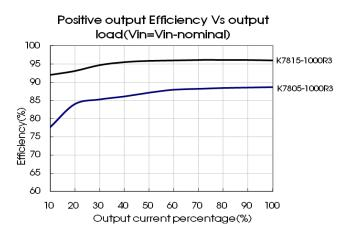
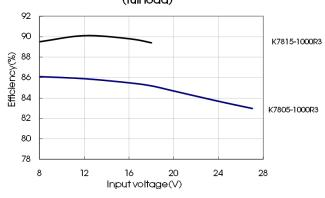


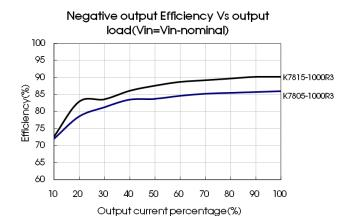
Fig. 1





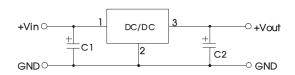
Negative output Efficiency Vs input voltage (full load)



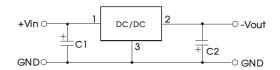


Design Reference

1. Typical application



Positive output application circuit



Negative output application circuit

Fig. 2 Typical application circuit

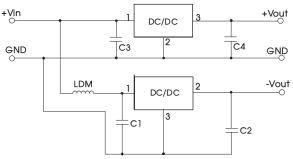


Fig. 3 Positive and Negative output application circuit

Table 1								
Part No.	C1/C3 (ceramic capacitor)	C2/C4 (ceramic capacitor)						
K7803-1000R3(L)		22μF/10V						
K7805-1000R3(L)	10 (50)	22μF/10V						
K78X6-1000R3(L)		22μF/10V						
K7809-1000R3(L)	10μF/50V	22μF/16V						
K7812-1000R3(L)		22μF/25V						
K7815-1000R3(L)		22µF/25V						

Note:

- 1. The required capacitors C1 and C2 (C3 and C4) must be connected as close as possible to the terminals of the module;
- 2. Refer to Table 1 for C1 and C2 (C3 and C4) capacitor values. For certain applications, increased values for C2 and C4 and/or tantalum or low ESR electrolytic capacitors may also be used instead;
- 3. When using configurations as shown in figure 3, we recommended to add an inductor (LDM) with a value of up to 10µH which helps reducing mutual interference;
- 4. Converter cannot be used for hot swap and with output in parallel.

2. EMC compliance circuit

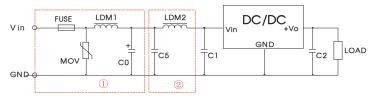


Fig. 4 EMC recommended circuit

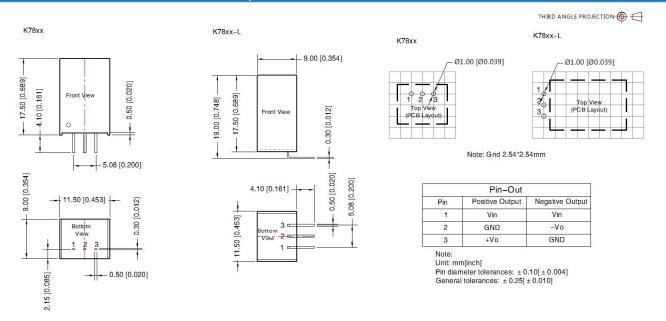
FUSE	MOV	LDM1	C0	C1/C2	C5	LDM2
Select fuse value according to actual input current	S20K30	82µH	680µF /50V	Refer to table 1	4.7µF /50V	12µH

Note: Part ① in Fig. 4 shows EMS compliance filter and part ② filter for EMI compliance; depending on requirement both filters ① and ② can be used in series as shown.

For additional information please refer to DC-DC converter application notes on

www.mornsun-power.com

Dimensions and Recommended Layout



Notes:

- 1. For additional information on Product Packaging please refer to www.mornsun-power.com. Packaging bag number: 58210021 (K78xx-1000R3), 58210027 (K78xx-1000R3L);
- 2. The maximum capacitive load offered were tested at nominal input voltage and full load;
- 3. Unless otherwise specified, parameters in this datasheet were measured under the conditions of Ta= 25° C, humidity<75%RH with nominal input voltage and rated output load;
- 4. All index testing methods in this datasheet are based on our company corporate standards;
- 5. We can provide product customization service, please contact our technicians directly for specific information;
- 6. Products are related to laws and regulations: see "Features" and "EMC";
- 7. Our products shall be classified according to ISO14001 and related environmental laws and regulations, and shall be handled by qualified units.

MORNSUN Guangzhou Science & Technology Co., Ltd.

Address: No. 5, Kehui St. 1, Kehui Development Center, Science Ave., Guangzhou Science City, Huangpu District, Guangzhou, P. R. China Tel: 86-20-38601850 Fax: 86-20-38601272 E-mail: info@mornsun.cn www.mornsun-power.com

MORNSUN®

MORNSUN Guangzhou Science & Technology Co., Ltd.