

www.vishay.com

Vishay Spectrol

# 1 <sup>5</sup>/<sub>16</sub>" (33.3 mm) Industrial Single Turn, Bushing Mount, Conductive Plastic Potentiometer



QUICK REFERENCE DATA		
Sensor type ROTATIONAL, conductive plastic		
Output type	Output by turrets	
Market appliance	Industrial	
Dimensions	1 <sup>5</sup> / <sub>16</sub> " (33.3 mm)	

#### **FEATURES**





Continuous rotation and mechanical stops both standard

RoHS

- Suitable model for all types of industrial applications
- Material categorization: for definitions of compliance please see <a href="https://www.vishay.com/doc?99912"><u>www.vishay.com/doc?99912</u></a>

ELECTRICAL SPECIFICATIONS			
PARAMETER	MIL-PRF-39023 TEST PROCEDURES APPLY		
	STANDARD	SPECIAL	
Ohmic Value Range	1 k $\Omega$ to 50 k $\Omega$	1 k $\Omega$ to 50 k $\Omega$	
Tolerance	± 10 %	± 5 %	
Linearity (independent)	STANDARD	BEST PRACTICAL	
	± 0.5 %	± 0.25 %	
Output Smoothness	0.1 % maximum		
Power Rating	40 °C ambient		
		2 W	
	derated to	zero at 125 °C	
Electrical Angle			
Continuous	34	45° ± 4°	
Stops	340° ± 5°		
Insulation Resistance	1000 M $\Omega$ minimum at 500 V $_{DC}$		
Dielectric Strength	1000 V <sub>RMS</sub> , 60 Hz		
Absolute Minimum Resistance	1.0 % of total resistance		
Minimum Voltage	0.5 % maximum		
Temperature Coefficient of Resistance	± 600 ppm/°C maximum		

MATERIAL SPECIFICATIONS		
Housing Molded glass filled thermoplas		
Rear Lid Glass filled thermoset plastic		
Shaft	Stainless steel, non-magnetic	
Terminals	Brass, plated for solderability, non-passivated	
Mount Hardware Lockwasher Internal Tooth: Panel nut:	Steel, nickel plated Brass, nickel plated	

ENVIRONMENTAL SPECIFICATIONS		
Vibration	15 g thru 2000 Hz	
Shock	50 <i>g</i>	
Salt Spray	48 h	
Rotational Life	2 million	
Shaft Revolutions		
Operating Temperature Range	-55 °C to +125 °C	

#### Note


 Nothing stated herein shall be construed as a guarantee of quality or durability.

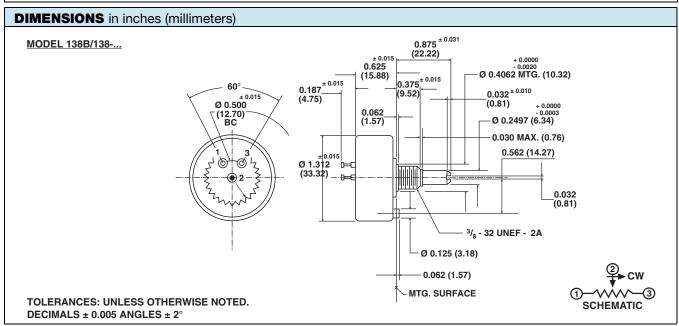
ORDERING	INFORMATION	I/DESCRIPTION			
138	В	0	0	20K	BO10
MODEL	BUSHING MOUNT	MECHANICAL OPTIONS	OTHER OPTIONAL FEATURES	RESISTANCE CODE	PACKAGING
		0. Continuous 2. Stops	<ul><li>0. Standard (end taps)</li><li>1. Center tap (within</li><li>5° of electrical center)</li></ul>		Box of 10 pieces

Other characteristics will be standard as described on this specification sheet. If special characteristics are required such as special linearity tolerance, special resistance tolerance, non-linear functions, etc., please state these on your order.



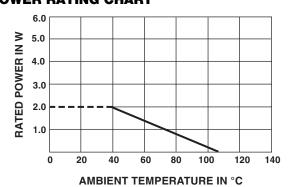
## Vishay Spectrol





MECHANICAL SPECIFICATIONS				
PARAMETER				
Rotation	360° (continuous	360° (continuous) 340° ± 5° stops		
Bearing Type	Sle	Sleeve		
Torque (maximums)	<b>STARTING</b> 1.0 oz in (72 g - cm)	<b>RUNNING</b> 0.7 oz in (50.40 g - cm)		
Runouts (maximums)				
Shaft Runout (TIR)	0.002" (0	0.002" (0.05 mm)		
Pilot Dia. Runout (TIR)	0.003" (0	0.003" (0.08 mm)		
Lateral Runout (TIR)	0.005" (0	0.005" (0.13 mm)		
Shaft End Play	0.008" (0	0.008" (0.20 mm)		
Shaft Radial Play	0.003" (0	0.003" (0.08 mm)		
Weight	1.0 oz. maxin	1.0 oz. maximum (28.35 g)		
Stop Strength	8.0 in - lbs (9.21 kg - cm) (stops version only)			

### **POWER RATING CHART**



MARKING	
Unit Identification	Units shall be marked with Vishay Spectrol name, model number, resistance and tolerance, linearity, terminal identification, and data code Applicable test procedures: MIL-R-39023 Example of a marking for a standard part: 138-2-0-502



## **Legal Disclaimer Notice**

Vishay

## **Disclaimer**

ALL PRODUCT, PRODUCT SPECIFICATIONS AND DATA ARE SUBJECT TO CHANGE WITHOUT NOTICE TO IMPROVE RELIABILITY, FUNCTION OR DESIGN OR OTHERWISE.

Vishay Intertechnology, Inc., its affiliates, agents, and employees, and all persons acting on its or their behalf (collectively, "Vishay"), disclaim any and all liability for any errors, inaccuracies or incompleteness contained in any datasheet or in any other disclosure relating to any product.

Vishay makes no warranty, representation or guarantee regarding the suitability of the products for any particular purpose or the continuing production of any product. To the maximum extent permitted by applicable law, Vishay disclaims (i) any and all liability arising out of the application or use of any product, (ii) any and all liability, including without limitation special, consequential or incidental damages, and (iii) any and all implied warranties, including warranties of fitness for particular purpose, non-infringement and merchantability.

Statements regarding the suitability of products for certain types of applications are based on Vishay's knowledge of typical requirements that are often placed on Vishay products in generic applications. Such statements are not binding statements about the suitability of products for a particular application. It is the customer's responsibility to validate that a particular product with the properties described in the product specification is suitable for use in a particular application. Parameters provided in datasheets and / or specifications may vary in different applications and performance may vary over time. All operating parameters, including typical parameters, must be validated for each customer application by the customer's technical experts. Product specifications do not expand or otherwise modify Vishay's terms and conditions of purchase, including but not limited to the warranty expressed therein.

Except as expressly indicated in writing, Vishay products are not designed for use in medical, life-saving, or life-sustaining applications or for any other application in which the failure of the Vishay product could result in personal injury or death. Customers using or selling Vishay products not expressly indicated for use in such applications do so at their own risk. Please contact authorized Vishay personnel to obtain written terms and conditions regarding products designed for such applications.

No license, express or implied, by estoppel or otherwise, to any intellectual property rights is granted by this document or by any conduct of Vishay. Product names and markings noted herein may be trademarks of their respective owners.