

Siyanimukela Welcome





The Astute Smart Controller (ASC) is an energy monitoring, scheduling and control device with load management capability. The CBI Home App enables the user to configure the ASC to react to current, voltage, time, power and many other variables or a combination thereof. The ASC can be used to remotely control pool pumps, lights, geysers, etc.











Wi-Fi enabled **Scheduled energy management Energy monitoring Automation and IoT Device automation sharing CBI Home App and more**



www.cbi-lowvoltage.co.za/ASC

Features

- Wi-Fi enabled (2.4 GHz only)
- Compact size
- **Energy monitoring**
- Energy control
- Application controlled (CBI Home App)
- Custom automation and custom scenarios
- Multiple ON / OFF programs
- Service life: 20 000 operations at full load
- Protective lift-up cover sealable
- Manual ON / OFF switch (Power Button)
- Switched Live contact reduces wiring
- Dual mount: CBI Mini rail or DIN rail (remove escutcheon adaptor)
- Scheduling function week / day / minute
- No hub required

Requirements


- 2.4 GHz Wi-Fi with internet connection
- Smartphone or tablet

Approvals

- SANS 60730-2-7
- **ICASA**

Applications

- Automation and IoT
- Residential
- Commercial
- Light industrial
- Agriculture
- Home / office automation
- Security lights
- Office lights
- Illuminated signs



2012008

Technical Data

Parameter	Specification		
Supply Voltage	230 V, 50 Hz ~, 1 Ph		
Rated Current	30 A resistive 10 A inductive		
Contact Life	20 000 cycles		
Degree of Ingress Protection	IP40 when installed in the DB		
Rated Impulse Voltage	4 kV		
Terminal Size	16 mm ²		
Operating Temperature Range	-20 °C to +55 °C		
Mounting Options	DIN rail & CBI Mini Rail, 45 and 57 mm escutcheon cut-out (adaptor supplied, see outline dimensions)		
Pollution Degree	2 - Normally only non-conductive pollution occurs		
Programmable Period	Week, day, minute		
Accuracy	Dependant on ISP		
Ball Pressure Test	125 °C		
Contact Type	Type1 C S T		

Ordering Information

Astute Smart Controller				
Product	Description	Order No.		
ASC	Astute Smart Controller box	ASC		
	Astute Smart Controller blister pack	ASC-BP		

CBI Home App Information

Available on the App Store or on Google Play





▶ Option 1: Search for CBI Home on the App Store or on Google Play and install. See App icon below:

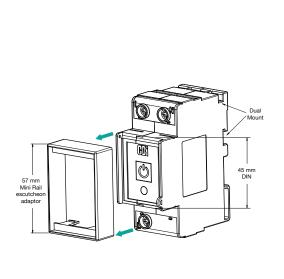


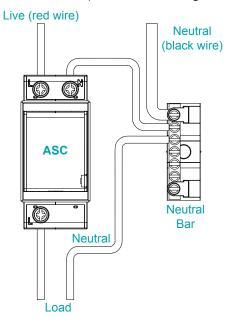
Option 2: Scan the QR code below and select App Store or Google Play:



Installation

- 1. This device must be installed by a qualified electrician
- 2. Isolate supply before installing the ASC
- 3. Install the ASC on either mini rail or DIN rail (remove the escutcheon adaptor for DIN, see Figure 1)
- 4. Connect the ASC according to Figure 2 or 3. Observe markings for line and load terminals.
- 5. Download and install the CBI Home App from either the App Store or on Google Play
- 6. Follow pairing guide as indicated in the Instruction Manual (www.cbi-lowvoltage.co.za/asc)





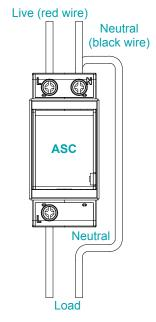


Figure 1: Escutcheon adaptor removal

Figure 2: Distribution Board wiring

Figure 3: Stand alone wiring

LED Status Information

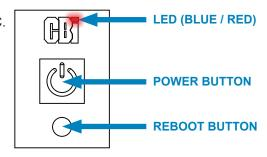
LED Status Indication									
Power Wi-Fi	Pair Mode	Output	LED Status		Commant				
Power	VVI-FI	Pair Mode	Pair Mode Output RED BLUE	BLUE	Comment				
OFF	*	*	*	OFF	OFF	Power OFF			
ON	*	UNPAIRED	OFF	ON	OFF	Not paired and / or no Wi-Fi			
ON		ACTIVE	OFF	ON	ON FLASHING	Pairing Mode active			
ON	ON	PAIRED	OFF	ON	ON	Successful connection to Wi-Fi and output OFF			
ON	*	PAIRED	ON	ON FLASHING	ON	Manual or App output ON			
ON	*	UNPAIRED	ON	ON FLASHING	OFF	Manual ON only			

Reboot Button

If needed, press and hold the reboot button for 1 second to reboot the ASC.

Power Button

Power Button				
	Press Power Button and release after	LED Status		
Manual Control	1 second	RED FLASH		
Wi-Fi Pairing	5 seconds	BLUE FLASH		



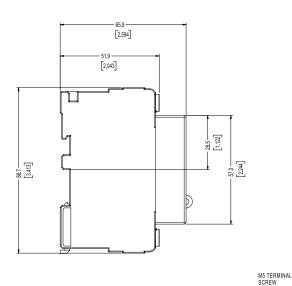
Power Failure


The unit will not operate during a power failure. The functions of the ASC will be re-established when power and a Wi-Fi and internet connection is restored.

Programming instructions are provided in the instruction manual supplied with each Astute Smart Controller and are also available online: www.cbi-lowvoltage.co.za/ASC



Outline Dimensions: Dual Mount





TOLERANCE ±0.4 UNLESS OTHERWISE SPECIFIED (DIMENSION IN BRACKETS ARE IN INCH)

Website



LinkedIn



Facebook



YouTube

SOUTH AFRICA

CBI-electric: low voltage

Tripswitch Drive Elandsfontein Gauteng South Africa Tel: +27 11 928 2000

Fax: + 27 11 392 2354 Email: cbi@cbi-electric.com Website: www.cbi-lowvoltage.co.za

AUSTRALIA

CBI-electric: Australia

27 Wedgewood Rd, Hallam Victoria 3803 Australia Tel: +61 3 8752 9300 Fax: +61 3 9796 5407

Email: sales@cbi-electric.com.au Website: www.cbi-electric.com.au

USA

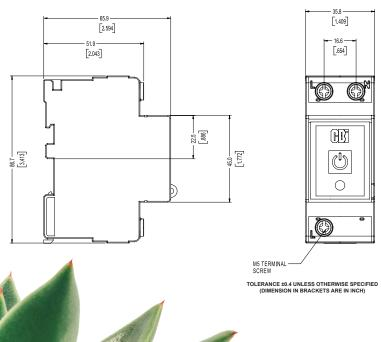
CBI-electric: North America

35 E. Uwchlan Ave Suite 328 Exton PA 19341 USA Tel: +1 610 524 9949 Fax: +1 610 524 9945 E-mail: info@cbibreakers.com

Website: www.cbibreakers.com

© 2020 CBI (Pty) Ltd. All Rights Reserved.

Outline Dimensions: DIN Mount



A member of the REUNERT Group

CBI ASC Data Sheet ASC-DAT REV B Page 4 2012008

Please review our Customer Terms and Conditions on www.cbi-lowvoltage.co.za All rights reserved. Unless otherwise indicated, all materials on these pages are copyrighted by CBI (Pty) Ltd. No part of these pages, either text or image may be used for any purpose other than personal use. Therefore, reproduction, modification, storage in a retrieval system or retransmission, in any form or by any means, electronic, mechanical or otherwise, for reasons other than personal use, is strictly prohibited without prior written permission. CBI (Pty) Ltd reserves the right to alter any details of this document without notice and while every effort is made to ensure the accuracy of the content, no warranty is given as to the accuracy of this document and no responsibility will be accepted for error or misinterpretation and any resulting loss